




Introducing the new Shaker doors.

This Shaker door features a clean look with crisp edges, a style rooted in the arts and crafts movement, celebrating craftsmanship and nature-inspired designs with simple lines. This innovative design eliminates the doorglass frame, providing a sleek appearance with enhanced viewing area.

FLUSH GLAZED





3/4 Lite 2'8 & 3'0 X 6'8" Clear Low-E Glass 1/2 Lite 2'8 & 3'0 X 6'8" Clear Low-E Glass

Wide Glass				
2'8 & 3'0 = 24" Wide Glass				
2-Panel Craftsman				

2'8 & 3'0 X 6'8" Clear Low-E Glass



Craftsman Raised Panel Plank 3'0 X 6'8" Clear Low-E Glass



1'0 & 1'2 = 7" Wide Glass

 1 Lite
 3/4 Lite

 1'0 & 1'2 X 6'8"
 1'0 & 1'2 X 6'8"

 Clear Low-E Glass
 Clear Low-E Glass

3/4 Lite 1'0 & 1'2 X 6'8"



2'8 & 3'0 X 6'8"

Clear Low-E Glass

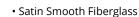
Blanca Glass Offering a high level of privacy and an understated backdrop, Blanca has a frosted, slightly stippled surface.



3/4 Lite 3'0 X 6'8'' Blanca Low-E Glass

3/4 Lite 1'0 X 6'8'' Blanca Low-E Glass

1'0 = 8" Wide Glass



- Composite Top & Bottom Rails
- LVL Stiles With Composite PVC Cap
- Square Composite EdgeOptional Prefinishing

Shaker Profile



Panels are crafted to embody a true clean shaker style, featuring flat panels, square edges, and minimal detailing for a modern aesthetic.





APPLIED SDL

BUILT WITH INDUSTRY-LEADING COMPONENTS




TRUE SQUARE COMPOSITE EDGE Fiberglass doors designed with the square edge details of a real wood door.*



INSULATED GLASS Reduces energy costs and prevents condensation.



FIBERGLASS SKIN Resists warping, rotting, rusting and denting. The composite edge creates a complete barrier surrounding the wood within the door system.



Z-ARTICULATING CAP SILL_™ (Z-AC) Automatically adjusts to form a watertight seal, even against imperfect openings.



COMPOSITE DOOR FRAME OR FRAMESAVER_® Never absorbs water, rot, cracks or wraps.



PE650_® WEATHERSTRIPPING & SIMPLE SOLUTION_® CORNER PAD PATENTED DESIGNS Seals out air and water.



PANOLOCK+ (Optional) A one-of-a-kind multi-point lock that works with offthe-shelf hardware at an affordable price.



Scan to check your lock's capability

* Note: The image shown is of a door cutout, no wood is exposed on the final product.





For Cleary's complete fiberglass door offering, visit our website CLEARYWHOLESALE.COM